

WATER COOLED

## Inverter Package Units

CON

 $\mathbf{e}$ 





### Compact And Efficient, Yet Powerful

**Cooling Capacity** 4.1 kW - 10.0 kW

Heating Capacity 3.7 kW - 8.9 kW

technology



### Over 65 Years of Industry Expertise

Temperzone is dedicated to pioneering innovative new technologies and creating market-leading, easy-to-use solutions that offer precision climate control.

Temperzone is ideally positioned to play a partnering role in your commercial projects and to ensure you select the right solutions for your needs. Because our systems are all designed, manufactured and supported using home-grown expertise, you can always rely on the convenience of ready availability and easily accessible application support.

The Compact and Efficient Solution

\* Dimension comparison

based on CWP 96 model

The **CWP 90** has 47.9% less volume than the previous CWP 83 & 96 models and is the perfect compact and energy efficient solution for new or replacement projects.

28%

width (mm)

depth (mm) height (mm)

6%

Our core strengths in New Zealand & Australia



Research & Development Our design engineers develop local products, that provide innovative solutions designed for Australian and New Zealand conditions.



**Engineering** We aim to maximise performance by utilising our local team of engineers, who are able to provide the best solution for your applications.



Logistics We work closely with customers to ensure adequate stock is available and delivered when it is needed.



Local Support Our project engineers work with sales to make sure customers are getting the right product for the job.



### Big on Performance, Small in Size







nominal cooling capacity (kW)

### Econex CWP 90 Features



Inverter Compressor Provides superior part load performance and efficiency



Can be controlled either as a speed or by 0-10VDC

External Control

cycle modes

Can be operated through

relays. Simple terminals for

compressor control On/Off

Electronic Expansion Valve

and modulation, fan speed and



R32 Refrigerant Has a significantly lower GWP than R410A



BMS Can be controlled though RS485 Modbus. This also provides in-depth data



**Cooling Only** All CWP units are available made to order as cooling only



**Reverse Cycle** All CWP units are available as reverse cycle for projects that require heating from the water loop



**Cooling with Electric Heating** All CWP units are available as Cooling only with additional electric heaters. Heaters have double high temperature safeties



Thermoshell

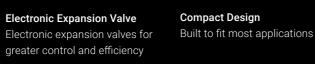
Lower pressure drops.

Higher Performance

Water loop Anti Fouling design.

Local Key Pad Can operate with selected Temperzone local controllers





### econex nex gen R32 inverter

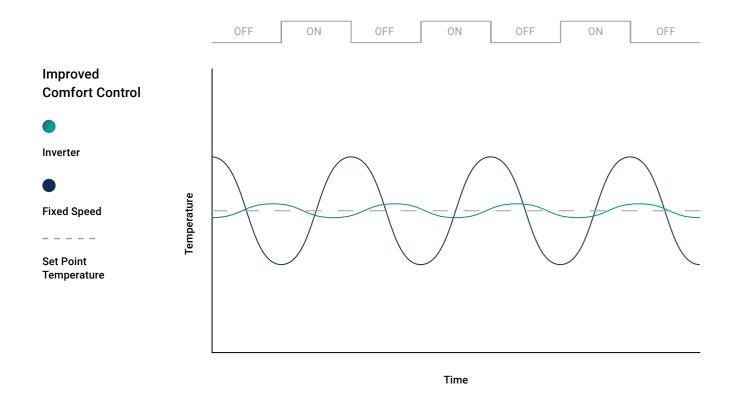






### Inverter Technology

The **CWP 90** utilises inverter compressor technology providing superior part load performance and close comfort control.



**Inverter Comfort** Control

Fixed speed air conditioners are single speed on/off systems. Once the desired temperature is reached, they turn off, turning back on only when the temperature drops below or rises above a set level. This cycling between full or no capacity causes unnecessary waste of electricity and doesn't maintain a constant room temperature.

The use of variable capacity inverter compressors allow a precise load variation response for superior temperature control. The use of electronic expansion valves and variable speed indoor and outdoor fans further allows a more effective, and efficient, response to varying load conditions.

Energy Efficient

CWP 90 inverter compressors only use the amount of energy to suit the operating condition maximising your SEER performance.

- > Soft starting, using much less power at start up.
- > Matching capacity to load avoids temperature fluctuation and reduces energy input power.



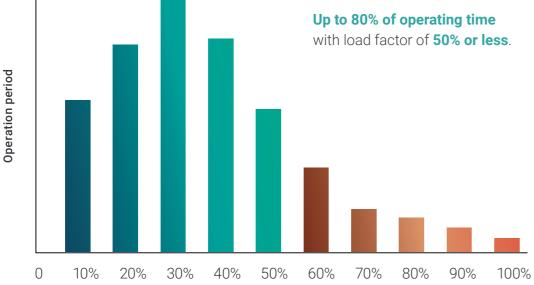
- > Full inverter compressor range from 16-100% compressor speed.
- Reduced amount of start/stop for long life operation.

# Energy Efficient Inverter Technology

## Lower Global Warming Potential

	With the use of an inverter compressor combined with an electronic expansion valve the <b>Econex CWP 90</b> provides a precise load variation response and superior part load performance for closer comfort control and higher energy efficiency.			Leading the way in provic R32 air conditioning solu
			Lower Global Warming Potential	With a smaller refrigerant charge ar a 75-80% reduction in overall GWP to R410A systems (GWP 2088).
t	-	individual power supply, eliminating the need ing internally installed packaged units, they're the use of balcony units is prohibited.	Reducing Future Costs	As higher GWP refrigerants face ind levies the specification of R32 syste in the future costs associated with
	<b>CWP 90's</b> inverter compressors are m system mostly operates	nore efficient at part load capacity where the		
			R410A System	
	poi	Up to 80% of operating time with load factor of 50% or less.	R32 System	
	Operation period			

### **Energy Efficient**



Typical average annual load factor

### viding low GWP commercial lutions.

and a GWP of 677, R32 refrigerant represents /P per kW of cooling or heating when compared

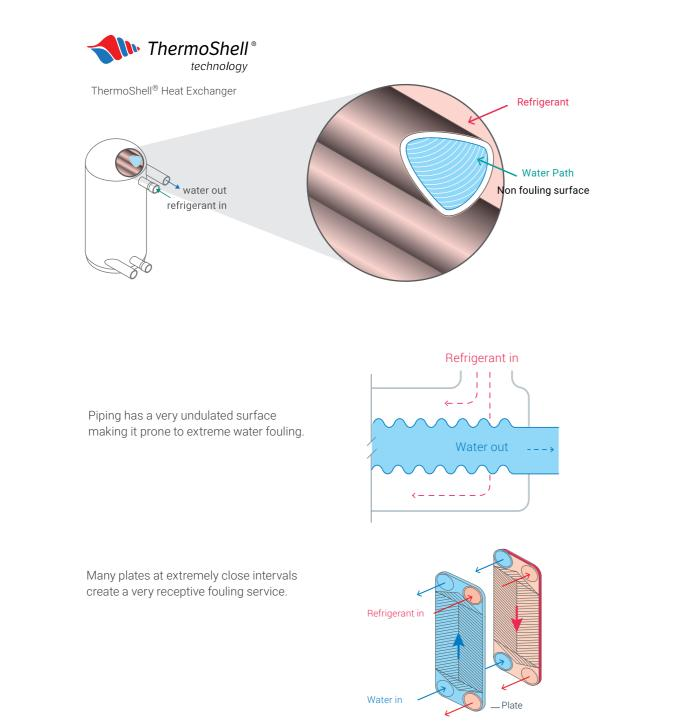
increasing cost due to emissions tax stems will represent a significant reduction th owning and maintaining these systems.





### Life Long Efficiency

Unlike coaxial and plate-type heat exchangers, ThermoShell® prevents degradation in heat transfer efficiency due to water fouling, facilitating reliable operation throughout the unit service life.



## Cost Savings with ThermoShell<sup>®</sup> Technology

standards in water-cooled technology.

**Enabling Cost** 

Savings

\* HWP 59 was

tested under typical

27/19°C, EWT 30°C,

conditions of IAT

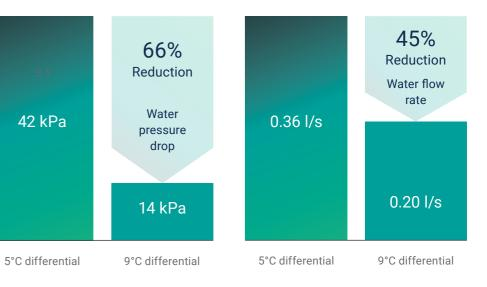
ThermoShell® technology is Temperzone's new high performance, compact heat-exchanger for refrigerant and water systems.

ThermoShell® enables considerably lower water flow rates and water pressure drops to be accommodated by the system, with minimal effect on duty and efficiency. This leads to a reduction in hydronic equipment size, reducing capital and operating costs.

The effect of a decreased water flow rate through a 5.9kW water cooled packaged unit with ThermoShell® was measured under laboratory conditions to examine the overall effect on duty and EER\*.

It was shown that increasing the temperature differential across the condenser to 9°C by significantly decreasing the water flow rate had only a minimal effect on the duty and EER of the unit.

Also, individual units will run much more efficiently when only a proportion of the units are operating at any one time. Therefore, real world efficiencies will be greater then design efficiencies



12

**Coaxial Heat** 

Exchanger

Plate Heat


Exchanger

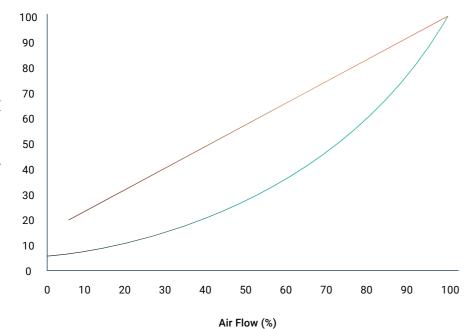
## Temperzone's state-of-the-art ThermoShell® sets new

### Energy Saving Technology

Intelligent system control technology offers leading energy efficiency with precision control of the air conditioners refrigeration system.

EC Fan Technology Our high-efficiency EC fan motors are up to 20% more energy efficient than Belt drive or AC motor alternatives and enable quiet operation with slow ramp-up and no sudden noise changes. Achieve precise comfort with custom select fan speeds or continuously variable fan speed control.



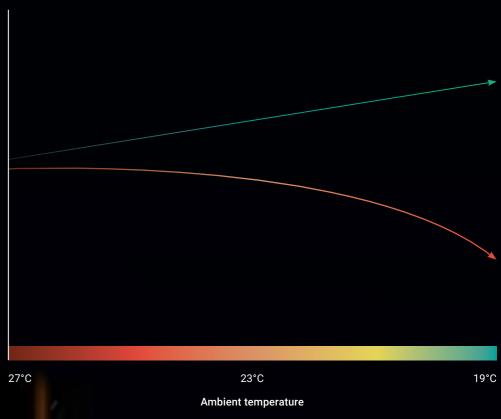


Versatile solution for Multi-Residential Buildings



### Electronic Expansion Valves (EEV)

Temperzone Econex EEV's allow optimum control of superheat at varying load. They also provide increased efficiencies by lowering head pressure and optimum feeding of heat exchanger coils. EEV's control liquid saturation over the coils, which in turn increases the opportunity to absorb energy.



### Benefits include:

EEV


Accurator

- at part-load conditions.
- They also facilitate maximised energy savings during the shoulder seasons – periods in which air conditioning systems often run at part-load.

EEV's enable improved efficiency and reduced operating costs

### Temperzone's Intuitive UC Technology Makes It Easy

The UC controller has many powerful features and is extremely flexible providing solutions that meet today's requirements.



Water Valve Control

\* See technical data manual

for applicable valves

The UC controller will operate the fitted on/off valve. When the unit is off the water valve closes and stops the water flow which can reduce pump energy consumption. When a call to cool or heat occurs the initial valve control signal fully opens the valve. The value is given 40 seconds of time to open before the compressor is started.

The other benefits of controlling the valve directly from the CWP is that no BMS card is required, less wiring and no accessing the refrigeration system.

Flush Cycle

The UC controller has a flush cycle. If the valve has been closed for 24hrs it will briefly open to flush the water system and move the valve to prevent seizing.

A water flush request can be remotely issued via Modbus communications over RS485 wiring. It will cause the water valve to fully open for the duration of the request. The request is only effective when the unit is off (not cooling, not heating)

Pump Call

Remote

Start/Stop

The UC controller has built in pump call relays that activate whenever the compressor is required to run. The pump call output is solid relay contacts. The contacts are voltage-free, suitable for 24V AC or 230V AC, maximum current is 0.25A. The solid-state relay cannot switch DC signals.

This provide a convenient way to manage the pump call other than operating through a BMS.

A remote on/off signal can be connected to the "On" and "OV" terminals (input for a voltage-free switch or relay contact). To turn the unit on the remote on/off input must be closed-circuit. The compressor minimum runtime is 90 seconds.

Remote on/off is ideal for connection to key locks or motion detection in a hotel or apartment to automatically switch the unit off when not required.

Temperzone's individual UC Intuitive control system makes it easy to maintain a space at the prescribed temperature.

CWP 90 offers various levels of control:

operation can be controlled.

Third Party, Low level

Local Control,

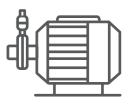
CWP models

TZT-100

Incorporating the UC8 controller the CWP 90 can be connected to the TZT-100 controller via modbus.

Auto change over between cool and heat 7 Day programmable time clock Key board and temperature locks 3 speed fan control Programmable occupancy inputs

Auto start after power failure





Simple terminals allow connection to any 12VDC /24VDC controller where fan speed, mode and





### **BMS** Connectivity

#### The CWP 90 can be controlled via a BMS via Modbus/RS485 port with multi- unit control capability.

- > Up to 99 units can be connected on a common RS458 bus in daisy chain design
- > BMS communication cable (2-wire shielded)
- Benefits of BMS connectivity
- > In some applications cable requirements are reduced from 11 wires to 2 with greater level of control
- Installation of 3rd party BMS relay boards are not required providing substantial savings
- > Reduced wiring and labour
- Ability to monitor units from PC
- > Ability for global scheduling
- Ability to view faults and operation data

# > Maximum cable length of 1000m.

,,,,,,,,,,,,,,,,,,,,,,, Simplified BMS Integration BMS with Modbus.

### Econex CWP 90 Specifications

Indoor Unit	CWP 90RELSFY	
Capacity (kW)		
Cooling Capacity Range (gross)	4.1 kW ~ 10.0 kW	
Nominal Cooling Capacity*1	10.0 kW	
Net Cooling Capacity (MEPS)	9.9 kW	
EER / AEER (cooling)	3.84 / 3.76	
Heating Capacity Range	3.7 kW ~ 8.9 kW	
Heating Capacity*2	8.9 kW	
COP / ACOP (heating)	3.74 / 3.66	
Electric Heat Option (CWP-CE)	3 kW	
Supply Air		
Air Flow* <sup>3</sup>	370 I/s	
Filter (EU2/G2 rated)*4	Supplied	
Power		
Power Source*5	Single Phase (230 - 240V 5	
Run Amps at Nominal Conditions	11 A	
Max. Running Amps	15.5 A	
Unit Controller	UC8	
Refrigerant	R32	
Water		
Nominal Water Flow*6	0.6 l/s	
Minimum Water Flow *7	0.17 l/s	
Water Coil Pressure Drop*® kPa (psi)	62 (9)	
Water Connections	3/4" male BSP	
Dimensions		
Overall (mm)	530W x 1115H x 589D	
Weight		
Excl. water / incl. water	90 kg / 92 kg	

)Hz)



AND MANUFACTURED



#### temperzone.com



New Zealand nzsales@temperzone.com

#### Australia

nswsales@temperzone.com sasales@temperzone.com qldsales@temperzone.com vicsales@temperzone.com

#### Singapore

sales@temperzone.com.sg

The specifications of this catalogue may change The information contained in the catalogue is merely informative. Temperzone declines any responsibility in the broadest sense, for damage direct or indirect, arising from the use and / or interpretation of the

#### New Zealand

Auckland	09 – 279 5250
Hamilton	07 - 839 2705
Wellington	04 - 569 3262
Christchurch	03 - 379 3216
Asia	
Singapore	65 - 6733 4292
Shanghai	21 - 5648 2078

Australia	
Sydney	02 - 8822 5700
delaide	08 - 8115 211
Brisbane	07 - 3308 8333
/lelbourne	03 - 8769 7600

#### Distributors

Newcastle	02 - 4962 1155
Perth	08 - 6399 5900
aunceston	03 - 6331 4209

